Bufftech®

Molded and Extruded Fence Products



The Bufftech® Advantage

Two innovative product lines under one great brand

Long-lasting beauty, superior performance and the best protection you can get - that's the Bufftech Advantage. Bufftech fence comes in an array of sophisticated styles, complementary colors and authentic TrueTexture** finishes along with premium features to ensure it will outlast and outperform the competition. Bufftech also features a superior warranty including ColorLast* fade protection.

Molded Fence

Bufftech has reinvented fence manufacturing with its patented design of rotationally-molded fence, allowing realistic granitestone and deep-grain wood textures molded from real wood and stone. Molded fence has very high impact-resistance and excellent sound absorption for quiet and secure outdoor living spaces and yards. These extremely durable privacy fences also offer fade-resistant colors and steel-reinforced sections.

Extruded Fence

Bufftech extruded fence is the undisputed leader in style, color and texture. Our innovative textures are molded from real wood to deliver the most authentic look available today. Fade-resistant colors, high-quality accessories, durable hardware and steel reinforced rails ensure a long-lasting installation. Extruded fence also offers SureStart** protection, an exclusive CertainTeed benefit covering warranted repair and replacement costs, including labor, for five years after installation.



| Bufftech Molded Fence | |
|---|--|
| Bufftech Extruded Fence | |
| Dubur an district | |
| Privacy (Molded) Allegheny* | |
| Allegheny" | |
| Gates | |
| | |
| ACC2301 K2 | |
| Privacy (Extruded) | |
| Brookline CertaGrain® & Smooth | |
| Galveston CertaGrain® & Smooth | |
| | |
| Chesterfield CertaGrain* Decorative Accents & Styles | |
| Chesterfield Smooth | |
| Chesterfield Smooth | |
| Decorative Accents & Styles | |
| New Lexington | |
| New Lexington Decorative Acccents & Styles | |
| Decorative Access & Styles | |
| Semi-Private | |
| Breezewood | |
| Imperial Select Cedar & Smooth | |
| Columbia | |
| Millbrook | |
| Contemporary | |
| Baron Select Cedar & Smooth | |
| Princeton | |
| Countess | |
| | |
| | |
| Classic | |
| Manchester | |
| Traditional | |
| Danbury Select Cedar & Smooth | |
| Rothbury | |
| Cape Cod | |
| Post & Rail | |
| 4-Rail | |
| 4-Rail | |
| 2-Rail | |
| | |
| CIOSSOUCK | |
| Extruded Gates | |
| | |

Specifications



Bufftech® Molded Fence

The Bufftech Advantage starts with details

Patented Construction

Rotationally-molded allowing realistic granitestone appearance and dramatic wood texture.

Internal Reinforcement

with galvanized steel to withstand significant impact or wind load without compromising aesthetics.

Sound Barrier

Blocks 98% of direct sound.

Color & Texture

Bufftech fence products set the standard for the latest innovations in decorative privacy. From our proprietary manufacturing process to our vibrant colors, CertainTeed is the undisputed leader in color and texture. Our TrueTexturer Tinish is molded from real wood and stone to deliver the most authentic look available today. Plus, Bufftech is virtually maintenance-free, and never needs staining or painting. For complete style and color specifications, see page 58.





Colors throughout this brochure are simulated.

Consult product color samples before making final selection.

Performance

Bufftech's molded fence is made with a proprietary blend of polyethylene plastic and is reinforced with galvanized steel. Our extremely durable fence creates solid privacy and security without compromising aesthetics.



With exclusive WindZone™ performance, Bufftech fence is engineered for use in high wind and hurricane

conditions, as approved by Miami-Dade County NOA #20-0303.01*. Recognized as the most stringent standards in the country, Miami-Dade test protocols include dynamic wind load testing up to 115 mph



The Bufftech line meets requirements of the ASTM and includes styles that comply with local codes for swimming pool applications.

Check with your local building code official as local codes may vary.



Allegheny panels block 98% of direct sound, with an (STC) sound transmission class of 26, to create quiet spaces.

*Miami-Dade County-approved NOA #20-0303.01, for exceptional performance in high wind conditions. To comply with WindZone Performance, additional items are needed for installation. Please reference our product catalog. Expires 4/4/2023.

Peace of Mind

CertainTeed stands behind the Bufftech molded fence line with an exceptional lifetime limited warranty.



Bufftech Sherwood and Allegheny have CertainTeed's ColorLast* fade protection. UV inhibitors protect against

the sun's harsh rays to maintain vibrant colors. Our polymers have been tested to withstand extreme weather conditions with little or no fading.

Graffiti resistance makes removing graffiti easy by using a high-powered pressure washer.



CertainTeed is actively pursuing strategies to reduce our environmental impact, while increasing the

sustainability of our operations and products. Certainfeed conducted a Life Cycle Assessment (LCA) that was submitted to the National Institute of Standards and Technology (NIST) and was published in the building product LCA database, BEES (Building for Environmental and Economic Sustainability).



A company you can trust. For more than 100 years, homeowners and building professionals alike have

relied on CertainTeed as a trusted source of innovative, high-quality building products. Bufftech* continues this longstanding tradition with its superior fence line, proudly made in the U.S.A.

Allegheny®



Allegheny

Bufftech's patented design of rotationallymolded fence allows realistic stone appearance and superior performance. Allegheny has excellent impact-resistance and creates an excellent sound barrier.







Panel Sizes: 6' x 6'. 4' x 8' Heights: 4' & 6' Stackable: 8' & 12' Steel Reinforced Panels



Sherwood



Sherwood

Bufftech's patented design of rotationallymolded fence allows realistic wood appearance and superior performance. Extremely durable, Sherwood provides excellent sound absorption for a quieter outdoor space. Panel Sizes: 6' x 6', 4' x 8' Heights: 4' & 6' Stackable: 8' Steel Reinforced Panels





Gates




1.5" x 1.5" galvanized internal steel frame — Bufftech offers Gates in 3', 4', 5' and 6'

Bufftech offers Gates in 3', 4', 5' and 6' widths and may be double hung for 7', 8', 9', 10', 11' or 12' openings.

Gates include premium stainless steel hardware, self-closing hinges and pad lockable latch.



Accessories





11



Bufftech® Extruded Fence

The Bufftech Advantage starts with details

Precision Routing assures a clean, realistic look without visible glue or screws.

Heavyweight Pickets provide impact resistance and reduces movement.

Internal Reinforcement limits sagging and maintains a strong and sturdy performance.

Color and Texture leader featuring three finishes and eleven colors.

Color & Texture

CortainTeed sets the standard for the latest innovations in sophisticated styling. From our proprietary texturing process to our unique shades and stain blends, CertainTeed is the undisputed leader in color and texture. Our TrueTexture¹⁰ finish is molded from real wood to deliver the most authentic look available today. Benefit from the power to mix and match post and picket colors for a more unique look. Plus, Bufffech is virtually maintenance-free, and never needs staining or painting. For complete style and color specifications, see page 58.





Performance

Bufftech's premium features, including high-quality raw materials, reinforced rails, heavyweight pickets, routed rails and fence posts, and concealed fasteners, ensure it will outlast and outperform other vinyl fences.



With exclusive WindZone™ performance, Bufftech fence is engineered for use in high wind and hurricane

conditions, as approved by Miami-Dade County NOA #20-0303.02". Recognized as the most stringent standards in the country, Miami-Dade test protocols include dynamic wind load testing up to 115 mph



The Bufftech line also meets requirements of the ASTM and includes styles that comply with local codes for

swimming pool applications. Check with your local building code official as local codes may vary.



Bufftech panels block 98% of direct sound, with an (STC) sound transmission class of 21, to create quiet spaces.

*Miami-Dade County-approved NOA #20-0303.02, for exceptional performance in high wind conditions. To comply with Wind Zone Performance, additional items are needed for installation. Please reference our product catalog. Expires 3/13/2024.

Peace of Mind

CertainTeed stands behind the Bufftech line with an exceptional lifetime limited transferable warranty. SureStart** protection, an exclusive CertainTeed benefit, covers warranted repair and replacement costs—including labor, for five years after installation.



CertainTeed also guarantees the performance of Bufftech's darker colors and stain blends with our proprietary ColorLast* fade

protection, a state-of-the-art acrylic formulation that provides superior protection from the harsh rays of the sun.



CertainTeed is actively pursuing strategies to reduce our environmental

impact, while increasing the sustainability of our operations and products. CertainTeed conducted a Life Cycle Assessment (LCA) that was submitted to the National Institute of Standards and Technology (NIST) and was published in the building product LCA database, BEES (Building for Environmental and Economic Sustainability.



A company you can trust. For more than 100 years, homeowners and building professionals alike have

relied on CertainTeed as a trusted source of innovative, high-quality building products. Bufftech* continues this longstanding tradition with its superior fence line, proudly made in the U.S.A.

Brookline



Brookline CertaGrain* Texture

Bufftech's woodgrain texture offers the authentic visual of wood in an easy-tomaintain vinyl design. Both top and bottom rails feature steel reinforcement for added strength and durability.







Heights: 4', 5' & 6' Picket Style: 7/8" x 7" Tongue & Groove Post Centers: 6'

Steel Reinforced Top & Bottom Rail

Cap Styles (shown in Sierra Blend)









Brookline Smooth

Brookline's modern style combines the luxury of complete privacy with durability and low-maintenance. Top rails in ColorLast® colors feature steel reinforcement for added support.





Heights: 4', 5' & 6' Picket Style: 7/8" x 7" Tongue & Groove

Post Centers: 6' Steel Reinforced Bottom Rail

Cap Styles (shown in White)





Ball Cap not available in Natural Clay

Galveston



Galveston CertaGrain* Texture

Available in 7' and 8' heights, Galveston our tallest privacy fence offers the ultimate in complete privacy and is suitable for commercial applications.



Heights: 7' & 8'

Picket Style: 7/8" x 7" Tongue & Groove Steel Reinforced Top, Mid & Bottom Rail

Cap Styles (shown in Sierra Blend)





Note: posts require reinforcement





Galveston Smooth Finish

Heights: 7' & 8' Picket Style: 7/8" x 7" Tongue & Groove Steel Reinforced Top, Mid & Bottom Rail

Cap Styles (shown in White)









Galveston Smooth Finish with Lattice and Victorian (not shown)

Heights: 6' 8" plus 1' 4" Accent Picket Style: 7/8" x 7" Tongue & Groove Steel Reinforced Top, Mid & Bottom Rail

Note: posts require reinforcement

Chesterfield CertaGrain® Texture



Chesterfield CertaGrain* Texture

Bufftech's authentic woodgrain texture and "multi-chromatic" color blends recreate the natural beauty of stained wood in an easy-to-maintain vinyl design. Top rails in ColorLast® colors feature reinforcement for added strength and durability.

Heights: 4', 5' & 6'

Picket Style: 7/8" x 7" Tongue & Groove Steel Reinforced Bottom Rail

Cap Styles (shown in Sierra Blend)















Chesterfield CertaGrain Texture in contrasting colors: Brazilian Blend posts and rails with Frontier Blend pickets.

9

Chesterfield CertaGrain® Texture Decorative Accents and Styles

Customers look to CertainTeed for the latest innovations in style and performance. We're bringing you privacy in a different view with Chesterfield's expanded selection of CertaGrain' Texture Decorative Accents and Styles.

Add a unique, decorative style in one of four rich blend colors with Chesterfield Concave and Convex to make your fence stand out among the rest.



Heights: 6' & 6-1/2'

Picket Style: 7/8" x 7" Tongue & Groove

Steel Reinforced Bottom Rail





with Concave (a) (stc.21)
Heights: 6'
Picket Style: 7/8" x 7" Tongue & Groove
Steel Reinforced Bottom Rail



Transition from low to high fence sections. These specially designed fence sections provide an appealing way to unify your fence installation.

















Heights: Transitions from 6' to 4' Picket Style: 7/8" x 7" Tongue & Groove Steel Reinforced Bottom Rail



For homeowners who like their privacy with a touch of style, the Chesterfield with Victorian Accent or with Spindle Accent offers two great choices.









Heights: 4' 10" plus 1' 2" Accent Picket Style: 7/8" x 7" Tonque & Groove









Heights: 4' 10" plus 1' 2" Accent Picket Style: 7/8" x 7" Tonque & Groove Steel Reinforced Bottom Rail



'Spindle Accent available in Black only



Chesterfield Smooth Finish



Chesterfield Smooth Finish

Top rails in ColorLast® colors feature reinforcement for added strength and durability.









Heights: 4', 5' & 6' Picket Style: 7/8" x 7" Tongue & Groove Steel Reinforced Bottom Rail (4' not available in Natural Clay) (Grey only available for 6' height)



Cap Styles (shown in White)













Gothic Cap not available in Grey Ball Cap not available in Natural Clay and Grey Flat Internal Cap 4' height only

Chesterfield Smooth Finish Decorative Accents and Styles

Customers look to CertainTeed for the latest innovations in style and performance. We're bringing you privacy in a different view with Chesterfield's expanded selection of Smooth Finish Decorative Accents and Styles.

Add a unique, decorative style with Chesterfield Swoop and S Curve to make your fence stand out among the rest.



with Swoop on street

Heights: Transitions from 6' to 4'

Picket Style: 7/8" x 7" Tongue & Groove
Steel Reinforced Bottom Rail



low to high fence.



with S Curve of street



Picket Style: 7/8" x 7" Tongue & Groove Steel Reinforced Bottom Rail



For homeowners who like their privacy with a touch of style. Chesterfield Smooth offers four great choices.



* Freedom to mix and match post and picket colors.





Heights: 4' 8" plus 1' 4" Accent & 3' 8" plus 1' 4" Accent

Picket Style: 7/8" x 7" Tongue & Groove

Steel Reinforced Bottom Rail









Picket Style: 7/8" x 7" Tonque & Groove and 7/8" x 1-1/2" Steel Reinforced Bottom Rail







with Huntington Accent



Heights: 4' 8" plus 1' 4" Accent Picket Style: 7/8" x 7" Tonque & Groove and 1-1/2" Square Steel Reinforced Bottom Rail







with Westminster Accent



Heights: 4' 8" plus 1' 4" Accept Picket Style: 7/8" x 7" Tongue Steel Reinforced Bottom Rail

New Lexington



New Lexington

New Lexington offers dependable performance at an economical price with features you'd expect to find on higherend fence products. New Lexington includes Bufftech's signature "v" groove picket and Classic Curve dec Heights: 4', 5' & 6'
Picket Style: 5/8" x 11-3/8" Tongue & Groove
Steel Reinforced Bottom Rail



Cap Styles (shown in White)











New Lexington Decorative Accents and Styles

Customers look to CertainTeed for the latest innovations in style and performance. We're bringing you privacy in a different view with New Lexington's expanded selection of Smooth Finish Decorative Accents and Styles.

Add a unique, decorative style with New Lexington Swoop and S Curve to make your fence stand out among the rest.



with Swoop

Ideal for transitioning from low to high fence.

Heights: Transitions from 6' to 4'
Picket Style: 5/8" x 11-3/8" Tongue & Groove
Steel Reinforced Bottom Rail





with S Curve

Ideal for transitioning from low to high fence.

Heights: Transitions from 6' to 4'
Picket Style: 5/8" x 11-3/8" Tongue & Groove
Steel Reinforced Bottom Rail



For homeowners who like their privacy with a touch of style. New Lexington with Lattice and Victorian Accent offers two great choices.



with Lattice Accent

Heights: 4' 11" plus 1' 1" Accent Picket Style: 5/8" x 11-3/8" Tongue & Groove Steel Reinforced Bottom Rail







with Victorian Accent

Heights: 4' 11" plus 1' 1" Accent Picket Style: 5/8" x 11-3/8" Tongue & Groove Steel Reinforced Bottom Rail





Breezewood



Breezewood Select Cedar Texture

Thru-picket "good neighbor", modern design is equally attractive on both sides. Top rails in ColorLast" colors feature reinforcement for added strength and durability.

Heights: 4', 5' & 6' Picket Style: 7/8" x 3" Picket Spacing: 21/32" Steel Reinforced Bottom Rail





Cap Styles (shown in Sierra Blend)





Textured Textured Flat Top External New England

31

Imperial



Imperial Select Cedar Texture





Heights: 4', 5' & 6' (5' & 6' include midrail) Picket Style: 7/8" x 3" Picket Spacing: 7/16" Steel Reinforced Bottom Rail

Cap Styles (shown in Sierra Blend)





Textured Textured
New England Flat Top External



Imperial Smooth Finish





Heights: 4', 5' & 6' (5' & 6' include midrail)

Picket Style: 7/8" x 3" Picket Spacing: 7/16" Steel Reinforced Bottom Rail

Cap Styles (shown in White)









Columbia



Columbia



Heights: 6'

Picket Style: 7/8" x 6" Ribbed Picket Spacing: 4-9/16"

Columbia uses Millbrook style gate Aluminum Reinforced Bottom Rail

Cap Styles









Millbrook



White


Millbrook

Heights: 5' & 6' Picket Style: 7/8" x 6" Ribbed Picket Spacing: 13/16" Steel Reinforced Bottom Rail

Cap Styles



Baron



Baron Select Cedar Texture

Thru-picket "good neighbor" design is equally attractive on both sides. Top rails in ColorLast® colors feature reinforcement for added strength and durability.



Heights: 4', 5' & 6' (5' & 6' include midrail) Picket Style: 7/8" x 3" Picket Spacing: 2-15/16"

Steel Reinforced Bottom Rail

Cap Styles (shown in Sierra Blend)





Textured Textured New England Flat Top Exter



Baron Smooth Finish



Heights: 4', 5' & 6' (5' & 6' include midrail) **Picket Style:** 7/8" × 3"

Picket Spacing: 2-15/16" Steel Reinforced Bottom Rail

Cap Styles (shown in White)









Princeton



Princeton

Heights: 4', 5' & 6' (5' & 6' include midrail)

Picket Style: 7/8" x 1-1/2" Picket Spacing: 1-3/4"

Steel Reinforced Bottom Rail





Princeton with Midrail

Cap Styles (shown in White)









Flat Internal Cap not available for 6' height

39

Countess



Countess



Heights: 4', 5' & 6' (5' & 6' include midrail) Picket Style: 7/8" x 1-1/2", 7/8" x 3" Picket Spacing: 2-5/16"

Steel Reinforced Bottom Rail

Cap Styles (shown in White)










Flat Internal Cap not available for 6' height

Victorian



Victorian

Heights: 4', 5' & 6' (5' & 6' include midrail) Picket Style: 7/8" x 1-1/2"

Picket Spacing: 3-5/8" Steel Reinforced Bottom Rail

Cap Styles (shown in White)






Manchester



Manchester

Thru-picket "good neighbor" design is equally attractive on both sides. Thru-picket styles are 8' wide. Heights: 3' & 4' Picket Style: 1-1/2" Square Picket Spacing: 1-9/16" Steel Reinforced Bottom Rail



Manchester Concave











Danbury



Danbury Select Cedar Texture Straight/Concave

Thru-picket "good neighbor" design is equally attractive on both sides. Thru-picket styles are 8' wide.

Heights: 4'

Picket Style: 3" Pointed Picket Picket Spacing: 2-15/16" Steel Reinforced Bottom Rail

Cap Styles (shown in Sierra Blend)



Textured Fla

44



Danbury Smooth Finish Straight/Concave

Thru-picket "good neighbor" design

Heights: 4'

Picket Style: 3" Pointed Picket Picket Spacing: 2-15/16" Steel Reinforced Bottom Rail

Cap Styles (shown in White)









Rothbury



Rothbury Straight/Concave

Thru-picket "good neighbor" design

Heights: 4'

Picket Style: 3" Dog Ear Picket Picket Spacing: 2-15/16" Steel Reinforced Bottom Rail

Cap Styles (shown in White)














Cape Cod



Cape Cod Straight/Concave

Heights: 3' & 4' Picket Style: 3" Pointed Picket

Picket Spacing: 2-7/16"















Post & Rail



4-Rail CertaGrain Texture

Bufftech's post & rail fence provides a safe, reliable enclosure for horses and other livestock. Available with CertaGrain Texture, our post & rail fence offers the authentic look of painted wood fence with the durability, low maintenance and proven performance of Bufftech's premium vinvl desion. Rail Size (White): 1-1/2" x 5-1/2" Ribbed Rail Size (Blend Colors"): 2" x 6" Ribbed Ribbed Reinforced Rails





Textured Flat Top External

Textured New England

Cap Styles Smooth (shown in White)















4-Rail Smooth Finish

Rail Size: 1-1/2" x 5-1/2" Ribbed, 2" x 6" Ribbed Ribbed Reinforced Rails







3-Rail CertaGrain Texture

Rail Size (White): 1-1/2" x 5-1/2" Ribbed Rail Size (Blend Colors"): 2" x 6" Ribbed Ribbed Reinforced Rails







3-Rail Smooth Finish

Rail Size: 1-1/2" x 5-1/2" Ribbed, 2" x 6" Ribbed Ribbed Reinforced Rails







2-Rail CertaGrain Texture

Rail Size (White): 1-1/2" x 5-1/2" Ribbed Rail Size (Blend Colors*): 2" x 6" Ribbed Ribbed Reinforced Rails





2-Rail Smooth Finish

Rail Size:

1-1/2" x 5-1/2" Ribbed Ribbed Reinforced Rails







Crossbuck'

Rail Size: 1-1/2" x 5-1/2" Ribbed Ribbed Reinforced Rails



Extruded Gates

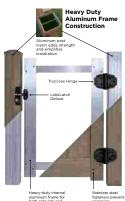


Chesterfield CertaGrain Texture in Arctic Blend Chesterfield Smooth Finish Concave Gate with Victorian Accent in White Chesterfield CertaGrain Texture Concave Gate with Victorian Accent in Sierra Blend Chesterfield CertaGrain Texture Convex Gate with Victorian Accent in Weathered Blend

Chesterfield Smooth Finish Convex Gate with Victorian Accent in White



Bufftech offers a wide selection of residential gates designed to match all of our fence styles, in a choice of heights and widths. Beautiful and durable, Bufftech gates deliver easy installation and great performance. Choose from unassembled gate kits or pre-assembled gates that ship ready to install.



| | 1 |
|-------------------|-------------------|
| svy-duty internal | Stainless steel |
| minum frame for | fasteners prevent |
| h gate kits and | corrosion |
| -assembled gates | |

| | Pre-Assembled Gate Widths | Gate Kit Max Width | Extension Kit Required** | | | | | |
|-----------------------------------|-------------------------------|-----------------------|-----------------------------|--|--|--|--|--|
| Brookline | 50-1/2" | 70" | Yes | | | | | |
| Galveston | 50-1/2" | 50-1/2" | No | | | | | |
| Chesterfield [†] | 36-1/2" 50-1/2" 64-3/4" | 70" | Yes | | | | | |
| Chesterfield Concave Accent | 50-1/2" | na | ne | | | | | |
| Chesterfield Convex Accent | 50-1/2" | na | na | | | | | |
| New Lexington | 42-1/2" 50-1/2" 65-1/4" | 12* | Yes | | | | | |
| Breezewood | 50" | 60" | Yes | | | | | |
| Imperial | 50" | 72* | Yes | | | | | |
| Millbrook / Columbia | 50" | 60" | Yes | | | | | |
| Baron | 50" | 72* | Yes | | | | | |
| Princeton | 50" | 72* | Yes | | | | | |
| Countess | 50" | 72" | Yes | | | | | |
| Victorian | 50" | 72* | Yes | | | | | |
| Manchester | 50" | 50" | No | | | | | |
| Manchester Concave | na | 50" | No | | | | | |
| Danbury | 50" | 50" | No | | | | | |
| Cape Cod | 50" | 60° | Yes | | | | | |
| Rothbury | 50" | 50" | No | | | | | |
| 2-Rail* | ne | 72" | na | | | | | |
| 3-Rail* | ne | 96" | na na | | | | | |
| 4-Rail* | ne | 96" | ne | | | | | |
| Crossbuck* | ne | 96" | na na | | | | | |

Unaccombined

- * All Gates are rackable, except Post & Rail (2-Rail, 3-Rail and 4-Rail
- " For unassembled gate kits over 50" wide to achieve maximum width

Stainless Steel Gate Hardware

Give your gate the old-world look of wrought iron with our rugged, rust-free stainless steel gate hardware. The hardware includes hinge, strike and latch and is available in Black Pebble





High Performance Nylon Gate Hardware Kits

Versatile and virtually maintenance free, our premium nylon gate hardware offers key lockable latches, self-closing hinges and contoured gate handles. Available in Black,







GateHandle", MagnaLatch' Magnetic Safety Gate Latch, LokkLatch Magnetic and TruClose*



Accessories



PVC Post Caps

Bufftech's standard PVC post caps come in a variety of styles.

Smooth Caps









Solar Post Caps & Lighting Eco-friendly LED lights provide the

ultimate in solar-powered accent lighting. Batteries included.





"Fits both 4" x 4" and 5" x 5" post sizes.

Textured Caps









Not all fence is the same. Bufftech* continues this long-standing tradition with its superior fence line, proudly made in the US. A. a building industry leader for over 100 years, CertainTeed stands behind the Bufftech line with the exceptional SureStart** protection for performance, including labor, lifetime limited warranty, and Colort.ast* fade protection for colors and stain blends.







'Buffech extr

Not all fence product warranties are the same. For example, many fence manufacturers offer a limited lifetime warranty but do not cover labor costs to remove and replace a defective fence. By selecting Bufftech' fence, you will gain peace of mind knowing that you and your home are protected for a lifetime.

| | CERTAINTEED BUFFTECH FENCE* | Fence Competitor | Wood Fence Competitor |
|---------------------------|--------------------------------|---------------------|--------------------------|
| Length Warranty | LIFETIME | Lifetime | 12 years |
| Color Fade Warranty | YES | None | None |
| Transferrable Warranty | YES" | No | No |
| Labor Warranty | YES** | No | No |

"Refer to the Bufftech L ""Bufftech extruded on



Specifications & Color Availability

| | | Fence Type | Reight | Racking | Post Size | Section Width | Picket Size | Picket Spacing | Code | Metal Rail/Fanel Reinforcement | |
|--------------|--------------------------|------------|-----------------|--|----------------|-------------------------------|-----------------------------------|-------------------|---------------|-----------------------------------|--|
| | Allegheny* | Molded | 4,6 | Depthy Destroyed | 5"15" | 72", 96" | N/A | N/A | <u>.c 0 4</u> | Top, Bottom | |
| | Sherwood | Molded | 4,6 | 5 Tourne 5' 1.5' 72', 95' N/A | | N/A | N/A | • | Top, Bottom | | |
| | Brookline Smooth | Extruded | 4,5;6 | Statement of the last of the l | 5"15" | 72" | 1/8" x 7" Tongue & Groove | N/A | .60 | Bottom** | |
| | Brookline CertaGrain* | Extruded | 4,5,6 | Separate Sep | 5"15" | 72" | 1/8" x 7" Tongue & Groove | N/A | .60 | Bottom** | |
| Privacy | Galveston Smooth | Extruded | 7,8 | 9** | 5"15" | 96" | 1/8" x 7" Tongue & Groove | N/A | * | Top, Middle, Bottom | |
| ď | Galveston CertaGrain* | Extruded | 7,8 | 9* | 5"15" | 96" | 1/8" x 7" Tongue & Groove | N/A | 4 | Top, Middle, Bottom | |
| | Chesterfield Smooth | Extruded | 4,5,6 | 10 | 5"15" | 96" | 1/8" x 7" Tongue & Groove | N/A | .€ 0 4 | Bottom" | |
| | Chesterfield CertaGrain* | Extruded | 4,5;6 | и | 5"15" | 96" | 1/8" x 7" Tongue & Groove | N/A | .604 | Bottom" | |
| | New Lexington | Extruded | 4,5;6 | 7. | 5" 115" | 96" | 5/8" x 10-3/8" Tongue & Groose | N/A | | Bottom | |
| | Breezewood Select Cedar | Extruded | 4,5;6 | Septing Septimental | 5"15" | 96" | 3/8"x3" | 21/52* | .6 | Bottom" | |
| 9 | Imperial Smooth | Extruded | # 5.6 | 10" | 5'15' | 96" | 3/8" x 3" | 106, | | Bottom** | |
| -Pri | Imperial Select Cedar | Extruded | 4 5.6 | 10° | 5'15' | 96" | 1/8" x 3" | 1/16" | .60 | Bottom" | |
| Semi-Private | Columbia | Extruded | 6 | 9 | 5"15" | 96" | 1/8" x 6" Ribbod | 4-5/16" | .6 | Bottom (Aluminum) | |
| | Millbrook | Extruded | 5,6 | 9" | 5"15" | 96" | 1/8" x 6" Ribbod | 15/16" | | Bottom | |
| | Baron Smooth | Extruded | 4 5.6 | 10° | 4"14" 5"15" | 96" | 18"x3" | 2/5/6" | 0 | Bottom** | |
| Š | Baron Select Cedar | Extruded | 4 5.6 | 10° | 5'15' | 96" | 1/8"x3" | 2/5/6" | 0 | Bottom** | |
| Contemporary | Princeton | Extruded | 5,6 4 5.6 | 10" | 5" 15" | 96" | 18°x142° | 184" | 0 | Bottom | |
| nter | Countess | Extruded | 4 | 9° 10° | 5"15" | 96" | 78°x14/2° | 2,586* | 0 | Action | |
| 8 | Countess | Extruore | 5',€ | 91 | 5" 15" | 36. | 3/8" x 3" | 1.5% | 146 | | |
| | Victorian | Extruded | 4 5,6 | 10° | 5"15" | 96" | 3/8" x 1-1/2" | 3-5/8" | | Bottom | |
| Classic | Manchester | Extruded | 3,4 | 9" | 5" 115" | 96" | 1-1/2" x 1-1/2" | 14/16" | | Bottom | |
| | Danbury Smooth | Extruded | e. | 9' | ese | 96" | 3/8" x 3" | 215/8" | | Bottom | |
| lenoi | Danbury Select Cedar | Extruded | £ | 9' | 5"15" | 96" | 3/8" x 3" | 215/16" | | Bottom | |
| Traditional | Rothbury | Extruded | £ | 9" | 414 | 96" | 3/8" x 3" | 2-15/16" | | Bottom | |
| - | Cape Cod | Extruded | 3,4 | 15" | ese | 72" | 3/8"×3" 2-3/9 | | | Stone | |
| Rail | Post & Rail Smooth | Extruded | 3,4,5 | 9' | 5"15" | 96" | N/A | N/A | | Sone | |
| త | Post & Rail CertaGrain* | Extruded | 3,4,5 | 9' | 5" 115" | 96" White 72" Bland Colors | N/A | N/A | | Nane | |
| Post | Crossbuck | Extruded | £ | 9" | 5"15" | 96" | N/A | N/A | | Sone | |
| | | | | | | | | | | | |

| | | | | | Nenc | | 2 | | | ē | | 2 | | | | | Gran | ٤ | | ray | | |
|--|-------|---------|------|--------------|-----------------|--------------|----------------|-------------|--------------|-----------------|--------------|----------------------|---------------|--------------|---------------|---|-----------------|--------------|-----------|----------------|-----------|------------|
| | | | | Clay | P | Blen | 98 | Blend | Blend | an Ble | Blend | Gran | Granit | ranite | Sranit | | rown | ě | da. | keto | ă | le da |
| Rais | White | Alm ond | Grey | Natural Clay | Weathered Blend | Timber Blend | Frontier Blend | Arbor Blend | Arctic Blend | Brazilian Blend | Sierra Blend | Brown Granite | Beige Granite | Gray Granite | Black Granite | | Dark Brown Gran | Walnut Brown | Red Cedar | Nantucket Gray | Black Oak | Gold Cedar |
| Ann | Ĺ | Ì | Ť | Ť | ŕ | Ť | Ť | Ì | Ť | _ | - | Ē | • | • | • | т | • | ŕ | Ō | Ť | Ē | Ň |
| | i | | | | | | | | | | | Г | | Т | t | Ť | 1 | • | • | • | • | • |
| 2"x6"Decax?" | • | • | | • | | | | | | | | | _ | _ | _ | _ | _ | | | | | ٦ |
| 2" x 6" Channeled x 71" | | Г | П | | • | Г | Г | | • | • | • | | | | | | | | | | | |
| 2" x 6" Deca x 95" (Top/Battom) 2" x 6" x 95" (Mdcail) | • | • | | | Г | | | | | | | | | | | | | | | | | 1 |
| 2" x 6" Channeled x 95" (Top/Bottom) 2" x 6" x 95" (Mdrail) | | Г | | • | • | | • | • | • | • | • | | | | | | | | | | | 1 |
| 2" x 6" Deca x 95" | • | • | • | • | Г | | Г | | П | | | | | | | | | | | | | - 1 |
| 2" x 6" Channeled x 95" | • | • | | • | • | • | • | • | • | • | • | | | | | | | | | | | |
| 1-1/2" x 5-1/2" Deco x 95" | • | • | | | Г | | Г | | | | | | | | | | | | | | | |
| 2"x6"x95" | • | • | П | • | • | Г | Г | | • | • | • | | | | | | | | | | | - |
| 1-84" x 3-1(2" x 95-1(2" | • | • | | • | Г | | | | | | | | | | | | | | | | | - |
| 1-84" x 3-1/2" x 95-1/2" | • | • | | • | • | • | • | • | • | • | • | | | | | | | | | | | |
| 3-1/2" x 3-1/2" x 54" | • | Г | | | Г | | | | | | | | | | | | | | | | | |
| 2"x 6" x 94-1/2" (Top(Bottom) 1-3/4" x 3-1/2" x 94-1/2" (Metrall) | • | | | | | | | | | | | | | | | | | | | | | - |
| 1-94" x 3-1/2" x 95-1/2" | • | • | | • | Г | | | | | | | | | | | | | | | | | - |
| 1-94" x 3-1/2" x 95-1/2" | • | • | | • | • | • | • | • | • | • | • | | | | | | | | | | | - |
| 1-3/4" x 3-1/2" x 95-1/2" | • | • | | | Г | | Г | | | | | | | | | | | | | | | - |
| 1-94" x 3-1/2" x 95-1/2" | • | • | | | П | | | | | | | | | | | | | | | | | |
| 1-94" x 3-1/2" x 95-1/2" | • | • | | | | | | | | | | | | | | | | | | | | - |
| 2" x 5" x 94-1/2" (Bottom) 2" x 3-1/2" x 95" (Tag) | • | • | | | Г | | | | | | | | | | | | | | | | | |
| 1-84" x 3-1/2" x 95-1/2" | • | • | | • | Г | Г | Г | | | | | | | | | | | | | | | |
| 1-34" x 3-1/2" x 16-1/2" | • | • | | • | • | | | ٠ | • | | • | | | | | | | | | | | |
| 1-50° x 3-1/2° x 95-1/2° | • | • | | | | | | | | | | | | | | | | | | | | |
| 1-8/4" x3-1/2" x71-1/2" | • | | | | | | | | | | | | | | | | | | | | | |
| 1-1/2" x 5-1/2" Ribbed or 2" x 6" Ribbed | • | • | | | | | | | | | | | | | | | | | | | | - |
| 1-1/2" x 5-1/2" Ribbed (white) or 2" x 6" Ribbed (bland colors) | • | | | | • | | | | • | • | • | | | | | | | | | | | |
| 1-1/2" x 5-1/2" Ribbed | • | | | | | | | | | | | L | | | | | | | | | | ╝ |
| | | | | | | | | | | | | | | | | | | | | | | |

Colors and Textures Molded





Colors and Textures Extruded

Smooth



Select Cedar



CertaGrain*



Make a Smart Investment

| PERFORMANCE FEATURES | Bufftech |
|--|----------|
| Lifetime limited warranty | ~ |
| Transferable warranty* | ~ |
| 5-year labor warranty* | ~ |
| Dark color fade warranty | ~ |
| Made in the USA | ~ |
| Never needs painting or staining | ~ |
| Won't chip, peel, crack or splinter | ~ |
| Won't rot or support mold growth | ~ |
| Impervious to termites/wood-boring insects | ~ |
| Lead free | ~ |
| No harmful chemicals | ~ |
| High-quality raw materials | ~ |
| Concealed fasteners | ~ |
| Rigid design | ~ |
| Wide choice of colors | ~ |
| Innovative textures | ~ |
| Steel reinforced rails | ~ |
| Class A rating for flame spread* | ~ |
| Self-extinguishing | ~ |
| Easy to assemble | ~ |
| Building code compliant | V |
| Meets ASTM standards | V |
| "Buffrech extruded cely | |









CEILINGS - DECKING - FENCE - GYPSUM - INSULATION - RAILING - ROOFING - SIDING - TRIM 20 Moores Road Malvern, PA 19355 Professional: 800-233-8990 Consumer: 800-782-8777 certainteed.com